Preface

'n the last few years, the world has changed more than any of us expected, perhaps more than we could have imagined. In early 2020, the COVID-19 pandemic spread around the globe, altering our everyday lives in countless ways and causing more than 6 million deaths. Then, in summer, violence directed against a man by officers of the Minneapolis police department changed the United States once again. The death of George Floyd repeated a pattern of deadly force against Black people that has become all too familiar, but no less horrific, prompting a national racial reckoning. During the past several years, there has been a steady increase in economic inflation, harming households across the country and around the world. Further turmoil unfolded as Russian forces invaded Ukraine, causing tens of thousands of deaths and widespread destruction, and prompting fear that a regional military conflict would escalate out of control and engulf the entire world. Then, in mid-2022, the U.S. Supreme Court overturned past decisions guaranteeing reproductive rights, sparking protests across the country.

There is no surprise in the fact that surveys indicate that a substantial majority of U.S. adults are unhappy with the way things are going in the United States. This dissatisfaction is made worse by the political polarization that has left the population more divided than ever over the causes of the country's troubles and what to do about them. People are lining up on one side or another as they confront issues—and one another—over immigration, climate change, racial conflict, increasing economic inequality, rising rates of crime, and frightening levels of gun violence.

Consensus seems elusive, perhaps because people disagree not only over policy but also about what kind of nation we want to be. Many of us feel angry, afraid, and overwhelmed.

In such a situation, what are we to do? We might find an answer to this question in the wisdom offered more than sixty years ago by a sociologist named C. Wright Mills. Our feeling that life is spinning out of control, that changes and challenges threaten to overwhelm us, results from the fact that our personal problems are rooted in social forces far bigger than we are. We must turn our attention to larger societal patterns—which we do by making use of the sociological imagination—for a deeper understanding of what's going on and why. Using the sociological perspective, we draw insight and also gain power because we are now confronting the source of our distress. Focusing on how our national and global societies operate, we are able to join together with others to generate change and, in the process, transform ourselves.

For almost 200 years, sociologists have been working to better understand how society operates. We do not arrogantly imagine that we have *all* the answers, but we are confident that we have learned quite a lot that we can share with others.

To our students, we sociologists offer an introduction to the fascinating and very practical study of the social world. Our invitation is this: Share what we have learned and then consider appropriate paths of action. After all, as we come to know our world, we all have a responsibility to do what we can to improve it.

Sociology, Eighteenth Edition, provides you with a comprehensive understanding of how this world works. You will find this title to be informative, engaging, and even entertaining. Before you have finished the first chapter, you will discover that sociology is both enlightening and extremely useful. Sociology is also a great deal of fun. Most important, sociology is a field of study that can change the way you see the world and open the door to many new opportunities. What could be more exciting than that?

What's New in The Eighteenth Edition

Here's a quick summary of the new material found throughout *Sociology, Eighteenth Edition*.

New! More interactive learning with Revel. Digital learning engages students by transforming passive reading of the printed page into interactive discovery in a digital world. John Macionis is committed to making all his titles as interactive as possible. In this revision, you will find a number of dynamic and interactive features that will increase student interest and learning.

- Window on the World Global Maps are interactive and come with a companion map inviting students to discover how one variable (such as a nation's level of economic development) is linked to another variable (such as degree of gender equality).
- Seeing Ourselves National Maps show national patterns and also invite students to zoom in to explore their own local communities. Revel national maps are also presented with companion maps so that students can compare patterns to discover how one variable (such as the rate of teenage pregnancy) appears to be linked to another (such as the rate of poverty).

xxi

- Power of Society predictive graphs invite students to estimate social patterns from our society's past, present, or future, and Revel invites them to compare their estimates to research results. Many students, for example, underestimate the extent of inequality in U.S. society or overestimate the share of the population that is born abroad. Power of Society graphs are found at the beginning of each chapter.
- Revel's interactive technology empowers students to dig deeper into maps and figures, following their own interests to experience "discovery learning."

New! Comprehensive coverage of the pandemic. Students will have the latest data on infections, hospitalizations, and deaths for various categories of the population and for national and global regions. In addition, each chapter offers part of the story of how COVID-19 transformed everyday life, changing patterns of travel, immigration, work, schooling, and shopping, and increasing the use of mass media and social media while, at the same time, decreasing the size of prison populations. The pandemic has also eroded the separation of work and family life, as it has increased our experience of social isolation. Numerous discussions of COVID-19 point out how the pandemic weakened social groups, increased the power of labor unions, changed our system for voting, decreased rates of marriage and divorce, contributed to a decline in life expectancy, intensified social inequality in the United States, and increased poverty in the world as a whole.

New! Unmatched attention to diversity, equity, and inclusion. This new revision reflects best practices for use of language, and directs attention to disadvantaged categories of the population based on race, ethnicity, class, gender, sexual identity, and disability. There are new discussions of critical race theory and how the DEI movement has shifted cultural values in the United States and increased the presence of Black and multiracial people in the mass media. There is expanded coverage of the transgender and LGBTQ communities, as well as expanded discussion of a host of issues from controversy in women's sports to the use of deadly force by police.

New! A renewed promise of currency. *Sociology, Eighteenth Edition* represents a major revision in response to major changes in our world. This transformative revision is supported with 750 *new* research references—on average, thirty per chapter. On average, two-thirds of all chapter references are now dated 2020, 2021, or 2022.

New! Theoretical analysis plus political analysis. *Sociology, Eighteenth Edition* provides theoretical analysis in every chapter, applying all of our discipline's approaches. At the same time, students hear political leaders and mass media pundits discuss issues using the language of politics. Therefore, this revision expands the analysis to include political terms and concepts that reflect both left and right

positions on the political spectrum as well as the results of political surveys involving topics at hand. Gaining both theoretical and political literacy enables students to link the sociology they learn to their everyday lives as active citizens.

New! All the data. More than 2,300 different statistics are found in this title. *Every one* of these statistics has been researched and updated to reflect the latest available data. This revision contains the most recent data on the inequality of income and wealth, gun violence, abortion, unemployment, crime, health, the diversity of our society, and other variables. A large share of these data reflect the importance of race, class, and gender.

New! Examples and illustrations. In this age of instant social media, the historical literacy of many students is limited to about two years. Therefore, the eighteenth edition provides recent examples and illustrations, from the 2020 presidential election to the BLM movement to the war in Ukraine to the Uvalde school shootings to recent Supreme Court decisions on abortion and other issues so that you can have confidence that your course is both relevant and current.

Updated! Current Events Bulletins. Found at the beginning of each chapter, these news bulletins inform students of the most recent events and current trends related to the chapter's focus. These bulletins are all new for the eighteenth edition in Revel, and John Macionis will continue to update these bulletins twice each year going forward.

Updated! Full chapter on social media. Macionis titles are the first in sociology to include a full chapter on social media, and this timely chapter has been heavily updated to reflect the large and growing body of research focusing on the effects of social media on individuals, relationships, and society as a whole.

Updated! Power of Society figures. If you could teach your students only one thing in the introductory course, what would it be? Most instructors would probably answer, "To understand the power of society to shape people's lives." Each chapter in this title begins with a Power of Society figure that does exactly that—encouraging students to give up some of the common conviction that life is a matter of personal choice by presenting evidence of how society shapes our major life experiences. Examples include how race and schooling guide marriage choices or how class position influences life expectancy. All of these figures have been updated for this revision.

Updated! Photography and fine art. The rich program of images in this title is continuously updated to better reflect current popular culture and the diversity of our society. Paging through Chapter 1, for example, reveals that the images are timely and a majority include women and people of color.

A01_MACl0363_18_SE_FM.indd 22 10/01/23 6:05 PM

Updated! Primary source readings. Each chapter includes access to primary-source readings by notable sociologists that invite students to engage with researchers and analysts. **Fully involved author!** John Macionis is the only author who does it all, creating all the content and writing all the assessment questions and supplemental material, including the Instructor's Resource Manual. If you use one of the Revel digital titles, John would be honored to join you online for a class meeting.

New and Updated Material by Chapter

Chapter 1: The Sociological Perspective

The updated Power of Society figure shows how race, schooling, and age guide people's selection of marriage partners. Pairs of interactive maps invites exploration of the link between women's fertility and a nation's level of economic development, and also between suicide rates and population density, just as Durkheim suggested. The profile of the world's low-, middle-, and high-income nations is updated. A new discussion shows how race, ethnicity, and gender shape professional baseball. The new discussion of COVID-19 includes how the decline in college enrollment during the pandemic was four times greater at schools enrolling low-income students than those enrolling affluent students. A new, major section links political analysis to the sociological perspective and major theoretical orientations, and explains how the discipline can empower students to become engaged citizens capable of creating change.

Thirteen new references guided the revision of this chapter.

From the new chapter:

"When it comes to love, the decisions people make do not simply result from the process philosophers call 'free will.'"

"As shown in Global Map 1–1, on average women in the United States have about two children (the actual average is 1.7) during their lifetimes. In Libya, however, the average is about three; in Zimbabwe, about four; in Afghanistan, five; and in Niger, the average woman has seven children."

"Learning to use the sociological perspective, to engage in theoretical analysis, as well as becoming familiar with political analysis, will provide a suite of powerful skills that enhance understanding and encourage active citizenship."

Chapter 2: Sociological Investigation

The updated Power of Society figure shows that, among males in their late twenties, White males have a college graduation rate double that of Black males. Discussions of research methods have a major focus on the power of race. Revel offers an interactive national map that shows the census return rate for counties across the United States; a companion map shows median household income for all counties, inviting students to discover the link between

these two variables. The discussion of gender bias in research has been expanded to include the bias caused by ignoring same-sex and transgender people.

Six new references guided the revision of this chapter.

From the revised chapter:

"If you regularly watch television shows like COPS, you might think that police arrest only people from 'bad' neighborhoods."

"Just because two variables change together does not mean that they are linked by a cause-and-effect relationship."

"No one can achieve total scientific objectivity because humans are rarely neutral about issues that matter."

"Today, we can extend gender blindness to include what we might call hetero-blindness as well. In this case, researchers studying marriage would consider only heterosexual couples, ignoring the lives of same-sex couples and transgender couples."

Chapter 3: Culture

Revel's predictive graphing invites students to explore attitudes toward abortion in various nations in the world. A pair of interactive global maps asks students to discover the link between the share of foreign-born people and a nation's level of economic development. A pair of interactive Revel maps invites students to analyze the varying share of people speaking a language other than English at home for counties across the United States. Updated content begins with international data on attitudes toward abortion; data on the steady loss of global languages; the latest on the share of the world's population speaking Chinese, English, or Spanish as a first or second language; the latest on the share of foreign-born people in nations around the world; and the far greater importance attached to making money among young people today compared to those who came of age in the 1960s.

A new discussion focuses on political polarization and the "culture wars" that divide the U.S. population. A new section discusses change in cultural values from an emphasis on individualism towards a focus on equity for all categories of the population. Theoretical analysis of culture now includes critical race theory.

Twenty-two new research references support the revision of this chapter.

From the revised chapter:

"Culture is our link to the past, how we make sense of the present, and our guide to the future."

"Successful businesses have learned an important lesson: The United States is the most multicultural nation of all."

"One key value underlies many of the others—individualism. This term means that we recognize and celebrate the fact that all people are different and should

A01_MACl0363_18_SE_FM.indd 23 10/01/23 6:05 PM

be judged by their individual traits—including what Dr. Martin Luther King Jr. called "the content of their character"-rather than by their race or gender. Further, whatever pay and other rewards people receive should reflect individual ability and individual effort, again, regardless of race or gender. This view of our way of life might be called our nation's individualistic cultural narrative. In recent decades, however, a counterpoint, a competing cultural narrative has emerged in U.S. culture. This version emphasizes not a competitive, individualistic culture, but a hierarchy in which major categories of the population—defined by race, class, and gender—are sharply unequal. According to this vision of our society—which might be called the categorical cultural narrative, often referred to as group-identity narrative, the goal of society should not be providing individuals with equal opportunity but ensuring that all categories of people have 'equity,' or parity, in terms of social standing."

Chapter 4: Society

The updated Power of Society figure shows how level of education is a good predictor of people's access to the internet. In Revel, a pair of interactive global maps invites students to assess the link between the share of households with a personal computer and nations' level of economic development. The COVID-19 pandemic is included in several discussions in this chapter. There are updates on three high-tech corporations that have become the largest listed on the S&P stock exchange. A new discussion of modern, rational corporations focuses on the positive and negative qualities of Amazon.

Six new research references support the revision of this chapter.

From the revised chapter:

"Agrarian nobles and serfs, for all their differences, were bound together by traditions and mutual obligations. Industrial capitalism dissolved those ties so that loyalty and honor were replaced by 'naked self-interest.' Because the proletarians had no personal ties to the capitalists, Marx saw no reason for them to put up with their oppression."

"In 1914, Henry Ford paid his factory workers \$5 for an eight-hour day, which, accounting for inflation, would be about \$140 today or \$17.50 an hour. Walmart's average hourly pay is about \$15; Amazon pays warehouse workers about \$18 an hour. Do these numbers suggest any improvement in the lives of workers over the last century? Why or why not?"

"Weber considered industrial capitalism highly rational because capitalists try to make money in the most efficient way. Marx, however, thought capitalism irrational because it fails to meet the basic needs of most of the people."

"As the decades passed, later generations of Calvinists lost much of their early religious enthusiasm. But their drive for success and personal discipline remained, and what started out as a religious ethic was gradually transformed into a work ethic. In this sense, Weber considered industrial capitalism to be a 'disenchanted' religion, with wealth now valued, not as a sign of salvation, but for its own sake. This transformation is seen in the fact that the practice of 'accounting', which to early Calvinists meant 'accounting to God for their actions' by keeping a daily record of their moral deeds, gradually came to mean simply keeping track of money."

"Why is it that rock stars—from Del Shannon, Elvis Presley, Janis Joplin, and Jim Morrison to Jimi Hendrix, Keith Moon, Kurt Cobain, Michael Jackson, Whitney Houston, Prince, and Keith Emerson—seem so prone to self-destruction? Durkheim had the answer long before the invention of the electric guitar: Now, as back then, the highest suicide rates are found among categories of people with the lowest level of societal integration. In short, the enormous freedom of the young, rich, and famous carries a high price in terms of the risk of suicide."

"Does Weber's model of bureaucratic efficiency still apply to the workplace in the twenty-first century? Consider Amazon, a company widely viewed as one of the great success stories of its time. There is little doubt that Amazon is efficient at getting your purchase to your door—sometimes the very next day. Still, what is efficient for the company is not always good for the company's one million employees. As one analysis points out, warehouse workers who fill orders are under great pressure to keep moving quickly, and computers carefully track their performance. Even bathroom breaks are timed and rigidly limited."

Chapter 5: Socialization

The updated Power of Society figure links level of schooling to time spent viewing television. The activism of Rosa Parks is used to illustrate Kohlberg's levels of moral development. The pandemic is discussed in relation to increased television watching and greater use of social media. A new discussion identifies the causes of greater political polarization in the United States.

A pair of Revel interactive maps invites students to explore the link between the multiracial share of the population and a second demographic variable—the share of population over age sixty-five. Another pair of interactive global maps invites students to discover the link between the extent of child labor and a nation's level of economic development. A pair of interactive national maps allows students to investigate the location of counties with the greatest share of multiracial people and contrast that pattern to the distribution of counties with the largest share of people over the age of sixty-five.

Twenty-nine new research citations support the changes made in this revised chapter.

From the revised chapter:

"Without denying the importance of nature, then, we can correctly say that nurture matters more in shaping human behavior. In short, as human beings, *nurture is our nature*."

"A dog responds to what you do; a human responds to what you have in mind as you do it. You can train a dog to go to the hallway and bring back an umbrella, which is a handy trick on a rainy day. But because the dog doesn't understand intention, if the dog cannot find the umbrella, a canine is incapable of the human response: to look for a raincoat instead."

Chapter 6: Social Interaction in Everyday Life

Revel's interactive Power of Society figure allows students to see how age affects the extent of social networking. A pair of interactive, global maps invites students to explore the link between the share of housework performed by women and nations' level of economic development.

COVID-19 infection is used as an example of a master status. There is an updated and greatly expanded discussion of humor, which includes a new section titled "Humor: Funny, Sick, or Offensive?" exploring the challenge of using humor in an age of cancel culture.

Eleven new research citations inform this revised chapter.

From the revised chapter:

"Typically, the English language treats whatever has greater value, force, or significance as masculine. For instance, the word *virtuous*, meaning 'morally worthy' or 'excellent,' comes from the Latin word *vir*, meaning 'man.' On the other hand, the adjective *hysterical*, meaning 'emotionally out of control,' comes from the Greek word *hystera*, meaning 'uterus.'"

"Humor is all about pushing beyond cultural boundaries. For this reason, as we take lightly conventions that guide everyday life, humor becomes a subversive act. The Greek roots of the word 'comedy' (komas and oide) mean 'song of the rebel.' Because jokes involve breaking the rules by presenting unconventional realities, humor often walks a fine line between what is funny and what someone may deem to be sick or offensive."

Chapter 7: Mass Media and Social Media

Revel's updated Power of Society figure shows how gender shapes our use of Pinterest and other social media sites. A pair of interactive global maps invites students to explore the link between level of internet access and nations' level of economic development.

There is updated and expanded discussion of media bias and how media promote political polarization. There are new data and expanded discussion of gender and film, including the share of 2021 films passing the Bechdel gender test. Two important and entirely new sections have been added: "Social Media, Anxiety, and Depression" and "The Politics of Social Media."

In a chapter dealing with this rapidly changing topic, sixty new references have been used in this revision, with three-fourths of all chapter references now dated 2020, 2021, or 2022.

From the revised chapter:

"There are almost 15 billion smartphones in the world—about twice the number of people on the planet."

"The typical person in the United States spends more waking time looking at screens than any other activity, including sleeping."

"At the present rate, for a typical member of our society, half a lifetime will be spent looking at screens."

Chapter 8: Groups and Organizations

The updated Power of Society figure shows that, the higher people's social standing, the greater their opportunity to join professional associations. There is expanded analysis of how race, class, gender, and nonbinary identity affect group dynamics, and also new content on how organizations respond to the challenge of inclusion.

A new discussion explains how the pandemic weakened social groups and altered organizational operation. The discussion of groupthink has been updated to include the effects of "cancel culture." Examples of organization behavior have been updated with discussion of the Amazon corporation.

Forty-seven new research citations support the revision of this chapter.

From the revised chapter:

"In a secondary relationship, therefore, we ask the question 'How are you?' without expecting a truthful answer."

"If two members of a triad were to develop a romantic interest in each other, they would come to understand the meaning of the old saying, 'Two's company, three's a crowd.'"

"The EZPass in your car is a wonderful convenience. Once again, however, this device creates an electronic record of when and where you travel."

Chapter 9: Sexuality and Society

A new chapter-opening story questions common assumptions about sexual orientation. Revel's interactive Power of Society figure tracks the steady increase in support for same-sex marriage leading to legalization in 2015. Completing the predictive graphing component of this exercise, students may be surprised to learn that public support for same-sex marriage was small as recently as thirty years ago.

The discussion of transgender and cisgender identity has been updated and expanded and now includes the latest on laws affecting the LGBTQ community. There is a new discussion of the controversy over transgender women participating in women's sports. Revel's pair of interactive national maps invites students to discover the link between states banning transgender women from women's sports and how the states voted in the 2020 election. Another pair of interactive global maps invites students to analyze the link between access to contraception and a nation's level of economic development.

There are updates on the extent of premarital sex, extramarital sex, the number of lifetime opposite-sex partners for women and men in the United States, the share of older people who are sexually active, and the extent of contraceptive use in nations around the world. There are also new data on the number of LGBTQ people in the U.S. population. The latest research by geneticists helps explain the complex origins of sexual orientation, and the chapter tracks increasing legal challenges—including the recent decision by the Supreme Court—to abortion access. A new section presents political analysis of sexuality.

Sixty-three new research citations inform this revised chapter.

From the revised chapter:

"The pursuit of social equality often involves bathrooms or, more precisely, who is permitted to use which ones. For decades, for example, Black people were forbidden from using bathrooms reserved for White people. Similarly, it was not many years ago that the federal government provided women serving in Congress with a bathroom reserved for 'ladies.' Today, the issue revolves around gender—or, more specifically, the right of people to decide sexual identity for themselves and use a restroom of their choice."

"In 2017, California became the first state to allow a third gender category (F, M, or X), and half the states now allow people to request amending their birth certificate in this way."

"People who identify as pansexual may experience changing patterns of attraction over time. Clearly, there is overlap between bisexuality and pansexuality. Such cases point out that we should not infer a person's sexual orientation based on someone's current romantic partner."

"In global perspective, just fifty-six of the world's (195) nations permit a woman to obtain an abortion on request (that is, for any reason)."

Chapter 10: Deviance

The updated Power of Society figure reveals racial bias in our society's application of drug laws. Revel interactives include a pair of global maps inviting students to explore the link between use of the death penalty and nations' level of economic development.

The pandemic is considered in discussions of the decreasing size of the U.S. prison population and the nation's increasing crime rate. The Russian invasion of Ukraine is

used to illustrate how deviance brings a the global community together. There are updates concerning drug laws, the increase in crime including all new crime statistics (through 2021), the police policy of de-escalation, and the nation's increasing level of gun violence. There is updated and expanded discussion of white collar and corporate crime.

A major new section explains how understanding crime varies according to position on the political spectrum.

Seventy new research citations inform this revised chapter.

From the revised chapter:

"Recently, the owners of Purdue Pharma, maker of OxyContin, settled charges of contributing to the overdose deaths of hundreds of thousands of people by paying a fine and having the company (not the leadership) plead guilty to three felony charges. As a result, not one of the owners or top executives of the corporation spent a single day in jail."

"Almost everyone carries a certain level of conscious and unconscious prejudice. Perceptions related to both class and race affect how we respond to others, including the way employers evaluate candidates for jobs, how teachers punish students who misbehave in school, and how police engage with citizens on the streets."

Chapter 11: Social Stratification

Revel's interactive and updated Power of Society figure confirms the importance of class by showing substantial differences in life expectancy for a rich and a poor county in northern Florida. Revel's interactive global maps reveal the level of economic inequality in nations around the world in relation to nations' levels of economic development, inviting students to explore the link between these two variables. There are updates on life within a low-income community in South Africa, the caste system of India, changes to the royal family in Britain, the state of women in Japan's corporate economy, how China's increasing economic power is changing social inequality in that nation, and Ketanji Brown Jackson's appointment to the U.S. Supreme Court. Data comparing the degree of economic inequality in the United States to that of other high-income nations have been updated and the interactive global map provides new Gini coefficients for all nations.

Twenty new research citations inform this revised chapter.

"[On the *Titanic*] more than 60 percent of people holding first-class tickets were saved because they were on the upper decks, where warnings were sounded first and lifeboats were accessible. Only 36 percent of the second-class passengers survived, and of the third-class passengers on the lower decks, only 24 percent escaped drowning. On board the *Titanic*, class turned out to mean much more than the quality of accommodations—it was a matter of life or death."

"Did a higher percentage of the first-class passengers on the *Titanic* survive because they were better swimmers than second- and third-class passengers? No. They did better because of their privileged position on the ship, which gave them first access to the lifeboats."

"The rising pay of CEOs is harmful to our society by contributing to increasing economic inequality. In 1965, the ratio of CEO pay to earnings of a typical worker was 20-to-1. By 1989 that ratio has reached 58-to-1. By 2020, the ratio stood at 299-to-1."

Twenty new references support revision of this chapter.

Chapter 12: Social Class in the United States

Revel's interactive and updated Power of Society figure shows how various categories of people have very different risks of experiencing poverty. The predictive graphing exercise allows students to compare their assessment of those odds against results of sociological research. Revel's pair of interactive national maps invites students to examine national patterns of household income and poverty levels. The revised chapter now includes transgender in several discussions. A new discussion links social inequality to the recent pandemic. Updates include all the latest data on inequality of income and wealth, clearly profiling the economic resources of people at all levels of our society as well as patterns of social mobility. The latest research results present public assessment of occupational prestige. The latest data are included for levels of educational achievement and economic resources, analyzed by race, ethnicity, and gender. The analysis of class levels among all U.S. families now includes the latest statistics.

There is new and expanded discussion assessing the reality of the American dream, including the share of rich people who inherited or earned their wealth. The analysis of poverty in the United States has also been updated with the latest statistics, and Revel now provides an interactive national map of poverty rates for all counties across the country, inviting students to examine poverty rates in their local community. The richest person in the world is identified (it's not Jeff Bezos). The latest data inform discussion of social mobility over time for millennials. Data on homelessness are the latest available. A major new section provides political analysis of social stratification from various positions on the political spectrum, helping students to link what they learn to ongoing political debate.

Forty new research citations support the revision to this chapter.

From the revised chapter:

"The top 1 percent of families have as much wealth as the entire U.S. middle class."

"The most selective colleges and universities enroll more students from families with income in the top

1 percent in terms of income than from families in the lowest 60 percent."

"In 2021, *Forbes* magazine profiled the richest 400 people in the country, individuals who were worth at least \$2.9 billion and as much as \$232 billion, in the case of Elon Musk who, in early 2022, was the richest person in the world."

"All five of the richest people in the world control hightech corporations."

"About two-thirds of the richest people in the country are at least mostly self-made. A number of them created large tech companies, and much of their wealth is invested in the companies they created."

"Inequality in income makes a real difference in people's lives: 72 percent of non-Hispanic White families own their homes compared to 42 percent of Black families."

"During the pandemic, researchers found, middleclass people were two to three times more likely than upper-middle and upper-class people to end up being hospitalized."

"Fully half of the people who were not registered to vote in the 2020 election had an annual income under \$20,000."

Chapter 13: Global Stratification

The updated Power of Society figure presents dramatic differences in survival rates for those born in low- and high-income nations; Revel's predictive graphing exercise allows students to assess the link between wealth and health and compare their results to research findings. In Revel, a pair of interactive global maps shows the level of economic development for all nations and the survival rate of the population to age sixty-five; comparison invites students to discover the link between these two variables. There is an updated list of the world's richest people, revealing that the four richest Americans each have wealth equaling the total economic output of half the world's countries.

All data on the distribution of global income and wealth, child poverty, quality of life, and global slavery are the latest available. New discussions include the effects of the pandemic on global poverty. There is also new political analysis of global stratification.

Twenty-three new research citations support this revised chapter.

From the revised chapter:

"Four of the world's top five richest people—Elon Musk (Tesla), Jeff Bezos (Amazon), Bill Gates (a Microsoft founder), and Mark Zuckerberg (Facebook)—live in the United States, and *each* of these men is worth more than \$100 billion, an amount that roughly equals the combined economic output of half the world's *countries*."

"Of all enslaved people, 71 percent (29 million) are women and girls."

Chapter 14: Gender Stratification

The updated Power of Society figure provides a fresh look at how gender shapes the way people prioritize work and family life. A pair of Revel interactive maps contrasts women's social standing compared to that of men and also shows nations' level of economic development, which invites students to assess the link between these two variables. A pair of interactive national maps invites students to discover the link between the practice of female genital mutilation and nations' level of economic development.

The pandemic in discussed in relation to unemployment and gender-related violence. The listing of historic "firsts" for women now includes the ascension of Kentanji Brown Jackson to the U.S. Supreme Court. Revision updates include the latest data on unemployment; the pay disparity for women and men starring in film; how gender interacts with work, pay, and housework; and how gender shapes education and the U.S. military. A new discussion provides political analysis of gender stratification from different positions on the political spectrum.

Thirty-four new research references inform the revised chapter.

From the revised chapters:

"According to the United Nations' Gender Inequality Index, Switzerland, Denmark, and Sweden provide women with the highest social standing relative to that of men; by contrast, women in Chad, Papua New Guinea, and Yemen have the lowest social standing compared with men. Of the world's 195 nations, the United Nations ranks the United States forty-seventh in terms of gender equality."

"Just thirty (or 6 percent) of the S&P 500 companies in the United States have a woman as their chief executive officer (CEO), and just 38 percent of the seats on corporate boards of directors are held by women."

"High-tech companies are cutting edge, right? Therefore, we would expect them to lead the way in terms of gender equality. Such is not the case, however. Generally speaking, less than one-third of the people working at companies including Google, Microsoft, and Facebook are women."

Chapter 15: Race and Ethnicity

Revel offers a pair of interactive national maps that identifies counties where minority categories make up most of the population, and a companion map that invites students to explore the link between this variable and level of income.

The pandemic is included in discussions of economic insecurity for minority populations and also the increase in hate crimes against Asian Americans. This revised chapter focuses on the centrality of race and ethnicity to social stratification in the United States. There is expanded attention to police violence against Black people, new discussion of how race and ethnicity shaped the results of the 2020

elections, and an update on the passage of the Emmett Till Anti-Lynching Act of 2022. New discussions include critical race theory, how U.S. families and individuals are becoming more blended in terms of race and ethnicity, how the major political parties discuss racial and ethnic stratification, and the extent of support from voters in various racial and ethnic categories for the major political parties.

The latest available data are used in discussion of the size and social standing of all racial and ethnic categories of the U.S. population. Thirty-six new research citations inform this revised chapter, and a majority of all citations are now from 2020, 2021, and 2022.

From the revised chapter:

"Race may be real, but it is not based on genes."

"Yes, the country is becoming more racially and ethnically diverse. But so are U.S. *families*. And the share of *people* who are multiracial is also rapidly increasing. Rather than sharpening the lines that divide this nation, increasing diversity is likely to blur them."

"If only minority categories of the U.S. population had voted, the 2020 presidential election would have been a Democratic landslide; if only White people had voted, it would have been a Republican landslide."

Chapter 16: Aging and the Elderly

Revel's interactive Power of Society figure provides a recent measure of the care provided by women and men to elderly family members. The predictive graphing exercise allows students to assess their own attitudes about gender and caregiving against results of research. A pair of interactive, national maps presents the elderly share of the population for all counties of the United States and invites students to link this variable to levels of residential stability. A pair of global maps presents life expectancy for all nations and invites students to link this variable to nations' level of economic development.

There are new data on the elder share and the increasing median age of the U.S. population, self-assessment of health by older people, life expectancy in the United States and around the world, living arrangements for the elderly, poverty in the elderly and younger populations, and income and poverty rates across the life cycle. The latest state laws concerning physician-assisted suicide are provided.

There is a new personal reflection on growing older by the author, and a major new section providing political analysis of aging. Twenty-eight new research citations have reshaped this revised chapter.

From the revised chapter:

"There is no denying the biological challenges that come with advancing age. However, growing older can be a force for positive change. My pursuit of joy is the work of a man who *wants* to change—not to grow up or down but to expand his life. In the last decade, my focus has been less on

material things, seeking the approval of others, and more about trying to make a difference in the outer world and embracing the inner world of the soul. The qualities of mind and spirit—especially the capacity to give and receive love—matter more with advancing age. Growing older, we enter the prime of life when it comes to nurturing these inner qualities. Just as we are most capable of passionate physical relationships in our youth, I suspect that we are able to experience our deepest love in old age."

"The risk of social isolation in old age is especially high among categories of people—including LGBT people—who have experienced marginalization over the life course."

"The problem of social isolation falls more heavily on women because they typically outlive their husbands... 72 percent of men aged sixty-five and over live with spouses, compared to just 49 percent of elderly women.""Gender also shapes the lives of people as they age. Among full-time workers, women over sixty-five had median earnings of \$51,213 in 2020, 73 percent of the \$70,036 earned by men over sixty-five. Working women of all ages earn 83 percent as much as *all* working men. Thus, the income gap among older, full-time workers is actually greater than among all workers."

Chapter 17: The Economy and Work

Revel's interactive Power of Society figure shows how race and ethnicity affect the types of jobs people have. Revel's interactive global maps invite students to see how economic development changes the type of work people do.

The pandemic is discussed in numerous places in this chapter. There is increased attention to emerging mega-businesses, including Amazon, Tesla, Uber, and Lyft, and expanded discussion of artificial intelligence in the workplace. Updates include the latest data on unemployment, a recent surge in the strength of labor unions, the increasing share of small businesses owned by women, the size of the three sectors of the U.S. economy up to 2021, the state of labor unions in the United States and around the world, the rate of self-employment for women and men, levels of unemployment (including 2022 data) for various categories of the population, and the size and dominance of the corporate economy. A major, new section provides political analysis of economic systems and survey results showing the extent of public support for capitalism and socialism.

Thirty-nine new research citations inform this revised chapter.

From the revised chapter:

"Industrial technology drew workers into factories located near power sources, but computer technology allows people to work almost anywhere. Laptop and wireless computers and smart phones now turn the home, a car, or even an airplane into a 'virtual office.' Look at how readily millions of workers relocated to their own homes during the pandemic. What this transition means for everyday life is that new information technology blurs the line between our lives at work and at home."

"Women and other minorities are the most likely to perform low-paying service work, a pattern that critics consider evidence of institutional sexism and racism. Black women have long been overrepresented in low-paying service jobs and they suffered a high rate of job loss during the pandemic."

"Many analysts now see a new trend of increasing union power. In part, this trend is fueled by a steady increase in economic inequality. It also may be one result of the pandemic, as many essential workers have joined together to secure protection from the coronavirus. In addition, the use of computer technology to monitor employee behavior has caused workers at Amazon and other corporations to push back through collective organization."

Chapter 18: Politics and Government

A new chapter-opening story highlights the low level of public confidence in the federal government in Washington, DC. A pair of interactive global maps presents the level of freedom in nations around the world and their level of economic development, inviting students to assess the link between these two variables. A pair of national maps shows the outcome of the 2020 presidential vote for all 3,155 counties in the United States, allowing students to identify regional patterns and also to zoom in and examine their local community. The pandemic is discussed in relation to the dramatic increase in use of mail-in ballots.

There is a new discussion of the war in Ukraine and also the public concern about a decline in the extent of freedom of speech in the United States. There are updates on the extent of freedom in the world, the size of government, how the U.S. population is distributed across the political spectrum, political party identification among U.S. adults, the political leanings of first-year college students, voting by people convicted of felonies, soaring levels of spending in political campaigns, the share of women in the military and among officers in all branches of the military, how war creates millions of refugees, the extent of war and terrorism in the world, and the causes and consequences of political polarization. A new Controversy & Debate box examines the perceived loss of free speech in the United States.

Forty-eight new research citations support the revisions that were made to this chapter; 71 percent of all references are now dated 2020, 2021, and 2022.

From the revised chapter:

"As children, most of us can remember challenging a parent's demand by asking 'Why?' only to hear the response 'Because I said so!' Answering this way, the parent makes clear that the demand is not open to debate; to respond otherwise would ignore the parent's traditional authority over the child and put the two on an equal footing."

"Charismatic leaders have surfaced throughout history, using their personal skills to turn an audience into followers. Without relying on tradition or established law, they often make their own rules and challenge the status quo, transforming the society around them. This fact also explains why charismatics are highly controversial and why few of them die of old age."

"President Biden's entire cabinet—including 17 people—has a net worth of about \$118 million. This total is more than fifty times the net worth of the same number of average people in the United States. In the world of politics, then, 'money talks,' and our political leaders are not exactly 'average Joes.' However, if we compare the Biden cabinet to the cabinet led by former president Donald Trump—which had total wealth of about \$6.2 billion (or even the Obama cabinet's total of \$2.8 billion), the Biden cabinet seems to be a bit more 'average' after all."

"Given the extent of economic inequality in the United States and other nations that call themselves 'democratic,' the 'voice of the people' is likely to have an upper-class accent."

"Higher-income people tend to lean right on the political spectrum because larger government means higher taxes, which largely fall on them. But the link between income and political party is a bit more complex: Most people with *very* high income (think Hollywood celebrities and those at the top of high-technology corporations) are Democrats. A *Forbes* study found that a large majority of the richest 400 people in the country are Democrats."

Chapter 19: Families

A new Power of Society figure shows the declining share of the U.S. population living in a family over four generational cohorts. A pair of Revel interactive global maps presents same-sex marriage laws for all the world's nations. A companion map shows nations' level of economic development, inviting students to assess the link between these two variables. The pandemic is discussed in relation to marriage and divorce rates, the share of latchkey children, and the increasing share of people working at home.

There are updates on the number of U.S. households and the declining share that meet the Census Bureau definition of "families," the share of U.S. children born to couples who are married, the share of the U.S. population marrying, divorcing, living alone, cohabitating, and reporting sexual infidelity to a spouse. There are new data on the cost of raising children in the United States for people at various class levels, the share of young adults living in the home of a parent, the increasing share of middle-aged people providing elder care, and the extent of family violence.

There is greatly expanded discussion of the expansion of multiracial and multiethnic families in the United States. A new major section provides political analysis of families and family life from various positions on the political spectrum.

There are thirty-seven new research references in this chapter; 75 percent of all chapter references are from 2020, 2021, and 2022.

From the revised chapter:

"More than half of all people (54 percent of men and 59 percent of women) between fifteen and forty-nine years of age have cohabited at some point."

"It typically costs low-income parents at least \$200,000 to raise one child, including college tuition; middle-class parents commonly spend about \$300,000; and high-income families spend more than \$500,000."

"In 2020, for the first time since the Great Depression in the 1930s, a slight majority of young adults between the ages of eighteen and twenty-nine were living with one or both parents."

"The stay-at-home dad represents no more than 1 percent of fathers with young children."

"The line between family life and working life is likely to become weaker. The pandemic resulted in millions of people working from home. There is increasing evidence that many of these workers are unlikely to return to the office."

Chapter 20: Religion

A new Power of Society figure presents political attitudes for people affiliated with various religious organizations in the United States. Revel offers a pair of interactive national maps that shows the extent of religious affiliation across the United States; a companion map shows the share of the population over the age of sixty-five for the same counties, inviting students to assess the link between religion affiliation and age. The pandemic is mentioned in discussion of the increasing popularity of the "electronic church."

There are updates on the number of nations with an official religion, as well as which religion is most often recognized in this way; the estimated number of cults globally; various measures of religiosity for the U.S. population; the increasing share of people claiming no religious affiliation; how religiosity and religious affiliation are linked to race, class, and gender; and a religious profile of first-year college students in the United States.

Thirty-seven new research citations support this revised chapter.

From the revised chapter:

"Protestants had the largest share of conservatives (45 percent) and the smallest share of liberals (20 percent). Buddhists had the smallest share of conservatives (17 percent) and the largest share of liberals (49 percent). It appears that

religious preference is linked not only to how people think about spiritual issues, but how they think about everything."

"Among millennials (people between 27 and 41 years of age in 2023), almost 40 percent claim no religious affiliation, which is the same as the share identifying as Christian."

"The share of people who identify with Christianity continues to decline. The loss of membership is most pronounced for established, mainline churches, including Episcopalians, Presbyterians, and Catholics. The decline in membership among more conservative religious organizations, including the Mormons, Seventh-Day Adventists, and Christian sects, has been less pronounced. Overall, the U.S. population is becoming less religious; among those who remain religious, however, a larger share is affiliated with conservative organizations generally characterized as 'fundamentalist.' In short, the U.S. population is becoming less religious but also more intensely religious at the same time."

"Researchers have long noted that young adults display less religiosity than those who are older. Once young adults have their own children, however, they tend to move back into religious life in what is sometimes called the "tidal pattern" of religiosity. Even so, this pattern, which held for the baby boomer generation (people between the ages of 56 and 77), does not seem to apply to millennials. For one thing, boomers typically had some religious experience in childhood; far fewer millennials went to church or Sunday school as young children. Second, boomers have a generally positive view of religion. Millennials, by contrast, are more negative, with many associating organized religion with intolerance and conservative politics."

Chapter 21: Education

The updated Power of Society figure shows the strong correlation between race and ethnicity and the share of young people enrolled in college. Other updated Revel interactives include a pair of global maps showing levels of illiteracy for countries around the world and inviting students to discover the link between illiteracy and nations' level of economic development. A pair of national maps invites students to explore the link between teachers' average salaries for each state and how the state voted in the 2020 presidential election. The pandemic is discussed throughout this chapter, including in a new section titled, "The Lessons of COVID-19," focusing on the closing of schools and consequences for students, the teacher shortage, a dramatic increase in home schooling, inequality in schooling, a decline in college enrollment, and an increase in online learning.

All educational statistics are the latest available. There are updates on illiteracy around the world; educational achievement in the United States; the share of U.S. students attending private, parochial, and public schools; the link

between family income and college enrollment; the average lifetime earnings for people with varying levels of schooling; the increasing importance of community colleges, especially to minority communities; and rates of dropping out by ethnicity and race.

New discussions focus on student loan debt, school shootings, and political analysis of schooling in the United States. Thirty-five new research citations inform this revised chapter.

From the revised chapter:

"Beginning in the spring of 2020, the pandemic effectively shut down schools across the United States, keeping children at home, separating them from their teachers and also from their friends. The closing lasted for up to two years. For many low-income students, schools are the source of nutritional meals and social services, including counseling. For this reason, school lockdowns placed a greater burden on disadvantaged students compared to privileged students."

"The pandemic has challenged our schools, forcing closures, subjecting employees to health risks, and requiring teachers to develop new distance learning programs almost overnight. For teachers, the times have been stressful. In a 2021 survey, 48 percent of teachers reported considering changing jobs in the past month."

"In 2000, the nation ranked second in the world (behind Norway) in the share of young adults with a college degree. By 2019, however, the United States had slipped to sixteenth place out of forty-five high-income nations. The United States has not gone backwards; other nations have expended education faster than we have. Analysts point to the high cost of higher education in the United States, along with the increasing number of people—especially young men—who think that college is not worth the time, money, and effort."

"Ivy League universities, such as Princeton, enroll more students from the richest 1 percent of U.S. families than students from the bottom 60 percent of families."

Chapter 22: Health and Medicine

The updated Power of Society figure tracks increasing obesity rates for minority and nonminority categories of the U.S. population. The pandemic is discussed in relation to a recent increase in cigarette smoking and the nursing shortage. Revel presents a pair of interactive national maps that shows life expectancy for all counties across the United States, allowing students to see longevity data for their local community. A companion map indicates median household income for all counties, inviting students to assess the relationship between these two variables. A second set of national maps presents obesity data for 1996 and also 2020, inviting students to see both the overall change and also to note regional patterns. A pair of interactive global

maps shows the share of HIV infections around the world and includes a companion map indicating nations' level of economic development, inviting students to assess the relationship between these two variables. There are updates on all health data, much of which is presented according to age, race, class, and gender.

Thirty-one new research citations support the revisions that were made in this chapter.

From the revised chapter:

"More than 480,000 men and women in the United States die prematurely each year as a direct result of cigarette smoking, a figure that exceeds the death toll from obesity (about 300,000 a year) or the death toll from alcohol, cocaine, heroin, homicide, suicide, automobile accidents, and AIDS combined. Smokers also suffer more frequent minor illnesses such as the flu and also are at greater risk of complications from COVID-19."

"In the last thirty years, the share of Americans who are clinically obese increased from 22 percent to 42 percent ..."

"Doctors call it 'coronary-prone behavior.' Psychologists call it the 'Type A personality.' Sociologists recognize it as our culture's concept of masculinity."

"Aggressive marketing of these drugs to doctors by pharmaceutical companies played a part in expanding the scope of the opioid crisis. In 2022, Purdue Pharma and the Sackler family agreed to pay close to \$6 billion in a settlement of more than 2,000 lawsuits that alleged some \$4 billion in profits and thousands of deaths resulted from winning over doctors by minimizing the risk of addiction."

Chapter 23: Population, Urbanization, and the Environment

The updated Power of Society figure shows that the level of public concern about climate change varies from nation to nation around the world. Other Revel interactives include a pair of global maps showing rates of population increase for all nations; the companion map invites students to discover how population increase is linked to nations' level of economic development. A pair of interactive national maps shows population change between 2010 and 2020 for all counties in the United States; the companion map, showing the share of people over the age of sixty-five, invites students to see how the two variables are related.

The pandemic is discussed in relation to various demographic changes, including fertility, mortality, and life expectancy. All demographic data are the latest available. There is updated discussion of climate change policy under the Biden administration. The revision has the latest data showing that people of color are a majority of the population in 65 of the nation's 100 largest cities. Analysis of demographic change to rural areas in the United States has been expanded and updated.

There is a new discussion of how politics shapes people's understanding of environmental issues and their solution. All the data on population, urbanization, and environmental issues are the latest available.

Twenty-seven new research citations inform this revised chapter. Two-thirds of all references are dated 2020, 2021, or 2022.

From the revised chapter:

"Remember that differences exist among various categories of people. For example, Black people, with nearly three times the burden of poverty as White people, have an infant mortality rate of 11.1—more than twice the White rate of 4.4."

"Life expectancy in North America remains high compared to low-income regions of the world. However, for the first time in many decades, life expectancy in the United States declined from 76.1 years for males and 81.1 years for females in 2017. This decline reflects increasing obesity, the opioid epidemic, and the pandemic."

"Despite the political division of the planet into nations, Earth is a single ecosystem composed of the interaction of all living organisms and their natural environment."

"History has shown that women who are free to decide if, when, and where to marry; who bear children as a matter of choice; and who have access to education and to good jobs will limit their own fertility."

"The term 'ghetto' (from the Italian *borghetto*, meaning 'outside the city walls') was first used in the early sixteenth century to describe the neighborhood in which the Jews of Venice were segregated."

Chapter 24: Collective Behavior and Social Movements

The updated Power of Society figure begins with new data showing, among selected nations, the share of people who report participating in a lawful, peaceful demonstration. Language throughout this revised chapter meets best practices for diversity, equity, and inclusion. The pandemic is discussed in numerous places throughout the chapter, including discussion of rumor and panics. Updated material includes using the war in Ukraine to illustrate the power of rumor and also intentional disaster. Other updates range from the laws regulating cell phone use in automobiles to the extent of activism among today's college students.

Seventeen new research citations also inform this revised chapter.

From the revised chapter:

"Politicians using social media can reach a vast audience before anyone has the opportunity to assess the accuracy and completeness of the message. Clearly, this is one way in which social media has encouraged greater use of spin."

"Such a situation took place in 2021 at the Astroworld Music Festival in Houston as 50,000 people suddenly

surged forward against the stage, crushing and knocking people to the ground, resulting in eight deaths and hundreds of injuries. The effect of this panic was amplified by social media, with videos of the tragedy receiving 2.4 billion views."

"Media images of George Floyd helped mobilize people to support efforts to reform the culture and practices of police departments. In the same way, images of the Robb Elementary School in Uvalde, Texas, where nineteen young children and two teachers were murdered in the horrific shooting in 2022 served to motivate people to support greater regulation of gun ownership."

Chapter 25: Social Change: Traditional, Modern, and Postmodern Societies

Revel's interactive Power of Society figure shows how, even in economically developed nations, the share of the population that has a favorable view of science varies considerably. A pair of interactive national maps presents a measure of neighborhood stability for all counties. A companion map showing the share of older residents invites students to assess the link between neighborhood stability and a population's age.

There are updates on all data in the chapter. A new section, "The Pandemic and Change" points to some likely, long-term societal consequences of COVID-19, and how the pandemic accelerated the process of change. Transgender is noted as one cultural aspect of the process of advancing postmodernity.

Fourteen new research citations inform this revised chapter, with a majority from 2020, 2021, and 2022.

From the revised chapter:

"Geographic mobility, mass communication, and exposure to diverse ways of life all weaken traditional values. People become more tolerant of social diversity, defending individual rights and freedom of choice. Even gender eventually became a matter of choice."

"Distrust is increasing: Just one in four U.S. adults trusts our national leaders 'to do what is right at least most of the time,' and a majority of people lack confidence in journalists and business leaders as well. More than one-third of U.S. adults do not expect their children's lives to be better than their own."

Inspire Engagement Through Active Learning

Revel[®] improves results by empowering students to actively participate in learning. More than a digital textbook, Revel delivers an engaging blend of author content, media, and assessment.

With Revel, students read and practice in one continuous experience. Interactive content and assessments

integrated throughout the narrative provide opportunities for students to explore and apply concepts. And Revel is mobile and user-friendly, so students can learn on the go—anytime, anywhere, on any device.

Learn more about Revel: www.pearsonhighered.com/revel/

Revel for Sociology, Eighteenth Edition

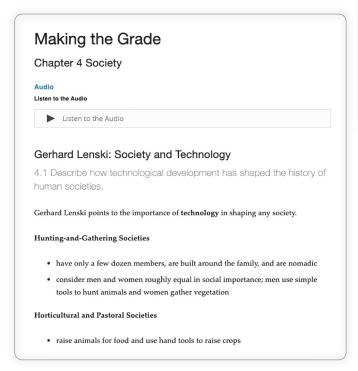
Sociology, Eighteenth Edition presents a major revision of the discipline's leading title in an interactive learning program that is both powerful and enjoyable. As the fully involved author, John Macionis has been personally responsible for revising the content, as well as writing the Test Bank and updating the Instructor's Resource Manual. Now, convinced of the ability of computer technology to transform learning, the author has taken personal responsibility for all the content of the interactive Revel learning program. To ensure the highest level of quality, he has written a series of interactive Social Explorer map exercises, authored all the questions that assess student learning, and personally selected all the readings and short videos that are keyed to each chapter. The author has written all this content with two goals—to set the highest standard of quality for the entire learning program and also to ensure that all parts of this program are linked seamlessly and transparently. Even if you are familiar with previous editions of this text, please do your students the favor of reviewing all that is new with Sociology, Eighteenth Edition.

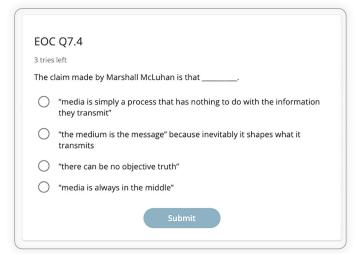
Our outstanding learning program has been constructed with care and directed toward both high-quality content and easy and effective operation.

 Each major section of every chapter has a purpose, which is stated simply and clearly in the form of a Learning Objective. All the learning objectives are listed on the first screen of each chapter; they guide students through their reading of the chapter, and they appear again as the organizing structure of the Making the Grade summary at the chapter's end. These learning objectives also involve a range of cognitive abilities. Some sections of the narrative focus on more basic cognitive skills—such as remembering the definitions of key concepts and understanding ideas to the point of being able to explain them in one's own words-while others ask students to compare and contrast theories and apply them to specific topics. Questions throughout the narrative provide students with opportunities to engage in discovery, analysis, and evaluation. In addition, Assessments tied to primary chapter sections, as well as full chapter exams, allow instructors and students to track progress and get immediate feedback.

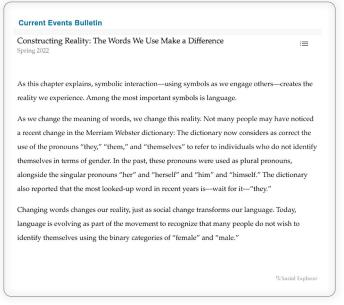
xxxiv Preface



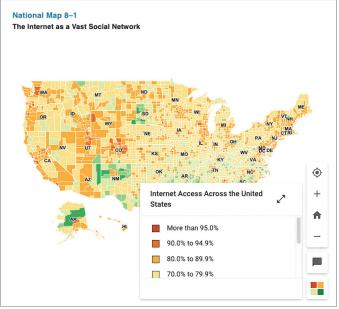




• The Current Events Bulletin is a feature showcasing author-written articles, updated or replaced twice each year, that provide breaking news that illustrates disciplinary material. These trends and events will be familiar to students, drawing them into the chapter content. Current events bulletins can also be easily accessed from the Resources folder within Revel.



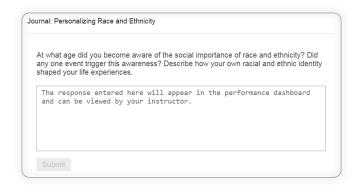
 Interactive maps feature Social Explorer technology that allows for real-time data updates and rollover information to support the data and show movement over time.



We also strive to get students writing.

• First, students will encounter **Journal Prompts** in various places within each chapter, where they are encouraged to write a response to a short-answer question applying what they have just learned.

A01_MACl0363_18_SE_FM.indd 34 10/01/23 6:05 PM



A shared discussion question at the end of each chapter asks students to respond to a question and see responses from their peers on the same question. These discussions—which include moderation tools that must first be enabled by the instructor—offer students an opportunity to interact with each other in the context of their reading.



- Finally, the author also wrote a more comprehensive Seeing Sociology in Your Everyday Life photo essay, which serves as the inspiration for a Writing Assignment activity in Revel. These activities show the "everyday life" relevance of sociology by explaining how the material in the chapter can empower students in their personal and professional lives.
- Writing Applications are the best way to develop and assess concept mastery and critical thinking through writing. Writing Applications provide a single place within Revel to create, track, and grade writing assignments; access writing resources; and exchange meaningful, personalized feedback quickly and easily to improve results. For students, Writing Applications provide everything they need to keep up with writing assignments, access assignment guides and checklists, write or upload completed assignments, and receive grades and feedback—all in one convenient place. For educators, Writing Applications make assigning, receiving, and evaluating writing assignments easier. It's simple to create new assignments and upload relevant materials, monitor student progress, and receive alerts when students submit work. Writing Applications makes students' work more focused and effective, with customized grading rubrics they can see along with personalized feedback. Writing Applications can also

check students' work for improper citation or plagiarism by comparing it against the world's most accurate text comparison database available from Turnitin.

Finally, another key part of the Revel content is our video program.

- The *Pearson Original* docuseries and explainer videos highlight stories that exemplify and humanize the concepts covered in Sociology courses. These videos illustrate a variety of social issues and current events, bringing key topics to life for students while creating opportunities to further develop their understanding of sociology. Therefore, students not only connect with the people and stories on a personal level, but also view these stories and individuals with greater empathy, all while contextualizing core course concepts.
- These videos are incorporated into the chapters and can also be easily accessed from the Resources folder within Revel.





Supplements for the Instructor

Supplements are available to adopters at the Instructor's Resource Center at www.pearsonhighered.com/irc and also within the Resources folder within the Revel product.

INSTRUCTOR'S RESOURCE MANUAL WITH TEST BANK This learning program offers an Instructor's Resource Manual that will be of interest even to those who have never chosen to use one before. Revised by John Macionis, it goes well beyond the expected detailed chapter outlines and discussion questions to provide summaries of important current events and trends, recent articles that are relevant to classroom discussions, suggestions for classroom activities, and supplemental lecture material for every chapter of the material. Also, this edition of the Instructor's Resource Manual contains a listing of the Revel-specific media and interactive assets, including the Journal Prompts and Shared Writing Prompts, photo galleries, graphics, maps, and documents. The Revel Media

A01_MACl0363_18_SE_FM.indd 35

section also includes the videos featured in each chapter of Revel, including many high-interest videos.

The Test Bank—again, written by the author—reflects the material in the text, both in content and in language, far better than the testing file available with any other introductory sociology title. The file contains more than 100 items per chapter—in multiple-choice, true/false, and essay formats. For all of the questions, the correct answer is provided, as well as the Bloom's level of cognitive reasoning the question requires of the student, the learning objective that the question tests, and the difficulty level.

MYTEST (9780134674834) This online, computerized software allows instructors to create their own personalized exams, to edit any or all of the existing test questions, and to add new questions. Other special features of this program include random generation of test questions, creation of alternative versions of the same test, scrambling question sequence, and test preview before printing.

POWERPOINT[®] **SLIDES** In order to support varied teaching styles and to easily incorporate dynamic Revel features in class, PowerPoint presentations are available for this edition.

These presentations are available to adopters in electronic formats at the Instructor's Resource Center (www. pearsonhighered.com/irc) or in the Resources folder within the Revel product.

A Note from the Author

This title has been revised to describe the social diversity of the United States and the world. This promise carries with it the responsibility to use language thoughtfully and respectfully. For this revision of *Sociology*, the editorial staff and I have thoroughly reviewed each chapter to ensure that best practices are reflected in language and in use of images.

Speaking personally, this review process has made me keenly aware of the many ways we use language that can have consequences we do not intend. For example, in past editions, I used a descriptive phrase such as "who were slaves" with the intention of describing an historical truth. Deeper reflection, however, led me to change such a construction to "enslaved people." The difference, of course, is that no person is inherently a slave; that is not the human condition. Slavery is a deeply evil societal practice that some people inflict on other people against their will.

All of us, as writers and speakers, have a responsibility to refresh our words in ways that that are not only more respectful, but also better reflect the world we describe. I hope that, in some small manner, the changes to language found in this title will encourage others to pursue the same self-criticism from which I have benefitted.

In Appreciation

The conventional practice of crediting a book to a single author hides the efforts of dozens of women and men who have helped create *Sociology, Eighteenth Edition*. I offer my deep and sincere thanks to the Pearson editorial team for their steady enthusiasm in the pursuit of both innovation and excellence.

Day-to-day work on the content is shared by my colleague, Kelly Eitzen Smith, Ph.D., who works closely with me to ensure that all the data in this revision are the very latest available. Kelly brings enthusiasm that matches her considerable talents. I am grateful for both.

I want to thank Holly Shufeldt, senior analyst, content strategy, and all the members of the Pearson sales staff, the men and women who have represented this title with confidence and enthusiasm over the years. My hat goes off especially to Rachele Strober, who is responsible for our marketing campaign. Thanks, also, to Barbara Cappuccio, Amit Verma, and to Denise Forlow for managing the design and the production process. Leza Young did a wonderful job of copyediting the manuscript.

It goes without saying that every colleague knows more about a number of topics covered in this book than the author does. For that reason, I am grateful to the hundreds of faculty members and the many students who have written to me to offer comments and suggestions. Thank you, one and all, for sharing your wisdom and making a difference! Please stay in touch by contacting me at macionis@kenyon.edu.

Finally, I dedicate this eighteenth edition of *Sociology* to Pamela Gail Siddall, a talented artist and deeply kind and compassionate human being. For the last three years, Pamela has shared my life and, at the end of 2021, we exchanged vows of marriage. It's not the first rodeo for me, of course, but I know in my heart that it is the last. Thank you, Pamela, for inspiring me in many ways that make me a better human being.

With best wishes to my colleagues and with love to all and in pursuit of peace,

macionis@kenyon.edu FB: John J. Macionis www.TheSociologyPage.com

Jan J. Macionis

A01_MACl0363_18_SE_FM.indd 36 10/01/23 6:05 PM

About the Author

John J. Macionis (pronounced "ma-SHOW-nis") has been writing about sociology and engaged in classroom teaching for fifty years. Born and raised in Philadelphia, Pennsylvania, John earned a bachelor's degree from Cornell University, majoring in sociology, and then completed a doctorate in sociology from the University of Pennsylvania.

His publications are wide-ranging, focusing on community life in the United States, interpersonal intimacy in families, effective teaching, humor, new information technology, and the importance of global education. In addition to authoring this best-seller, Macionis has also written Society: The Basics, the most popular brief text in the field, now available in its sixteenth edition. He collaborates on international editions of the titles: Sociology: Canadian Edition; Society: The Basics, Canadian Edition; and Sociology: A Global Introduction, which is available in Europe. Sociology is also available for high school students and in a number of foreign-language editions. All the Macionis titles are available as low-cost Revel editions that offer an interactive, digital learning experience and give students the option of adding a print version. Students can also rent print versions of all U.S. titles.

In addition, Macionis edited the best-selling anthology Seeing Ourselves: Classic, Contemporary, and Cross-Cultural Readings in Sociology, which is also available in a Canadian edition. Macionis and Vincent Parrillo wrote the leading urban studies title, Cities and Urban Life, soon available in an eighth edition. Macionis is also the author of Social Problems, now in its eighth edition and the leading title in this field.

The latest on all the Macionis titles, as well as teaching materials and dozens of internet links of interest to students and faculty in sociology, can be found at the author's personal website: www.macionis.com or www.TheSociologyPage. com. Follow John on this Facebook author page: John J. Macionis. Additional information and instructor resources are found at the Pearson site: www.pearsonhighered.com.

Macionis stands alone in the field for taking personal responsibility for writing all print and electronic content, just as he authors all the supplemental material. He proudly resists the trend toward "outsourcing" such material to nonsociologists.

John Macionis is now retired from full-time teaching at Kenyon College in Gambier, Ohio, where he was Professor and Distinguished Scholar of Sociology. During that time, he chaired the Sociology Department, directed the college's multidisciplinary program in humane studies, presided over the campus senate and the college's faculty, and taught sociology to thousands of students.



In 2002, the American Sociological Association presented Macionis with the Award for Distinguished Contributions to Teaching, citing his innovative use of global material as well as the introduction of new teaching technology in his titles.

Professor Macionis has been active in academic programs in other countries, having traveled to some fifty nations. He writes, "I am an ambitious traveler, eager to learn and, through the texts, to share much of what I discover with students, many of whom know little about the rest of the world. For me, traveling and writing are all dimensions of teaching. First and foremost, I am a teacher—a passion for teaching animates everything I do."

At Kenyon, Macionis taught a number of courses, but his favorite classes have always been Introduction to Sociology and Social Problems. He continues to enjoy extensive contact with students across the United States and around the world.

John lives in Vero Beach, Florida, where he enjoys tennis, swimming, and playing oldies rock-and-roll. He is an environmental activist in the Lake George region of New York's Adirondack Mountains, where he spends the summer and works with a number of organizations, including the Lake George Land Conservancy, where he is past-president of the board of trustees, and Fort Ticonderoga, a leading organization in the teaching of U.S. history, where he is vice-chair of the board of trustees.

Professor Macionis welcomes (and responds to) comments and suggestions about this book from faculty and students. Contact him at his Facebook page (John J. Macionis) or e-mail: macionis@kenyon.edu.

xxxvii

A01_MACl0363_18_SE_FM.indd 37 10/01/23 6:05 PM